VSB Preferred School Size Working Group

WORKING GROUP MEETING #3
OCTOBER 8, 2020



Objectives

- Review context, terms of reference and timeline for Preferred School Size Working Group
- Review progress to-date
- Provide an update on progress and new information since March 9
- Review and discuss information regarding Financial Considerations in relation to school size
- Identify key information re: Financial Considerations to be included in guidelines on preferred school sizes
- Confirm Focus Group dates and process
- Confirm next steps

Proposed Agenda

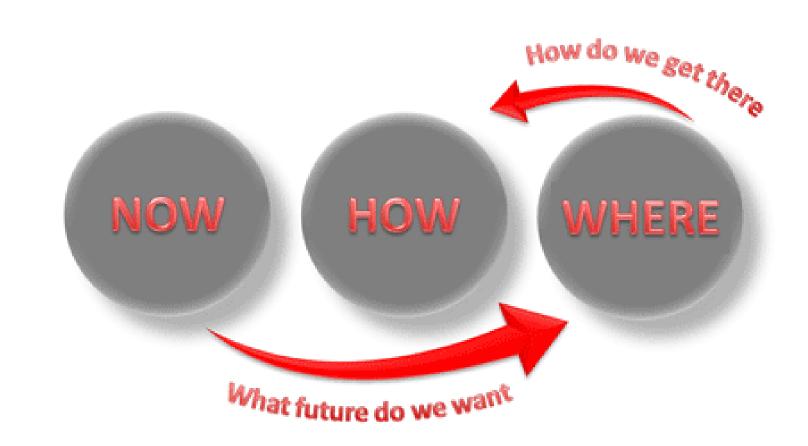
3:45 – 4:00	Welcome, Introductions, Agenda and Ground rules
4:00 – 4:15	Review of context, terms of reference and timeline for PSSWG
	Review progress to-date
4:15 – 4:25	Update and discussion of new information since March 9 COVID-19 and PSSWG
4:25 – 4:30	Break
4:30 – 5:15	Financial Considerations in relation to preferred school sizes
5:15 – 5:45	Elementary and Secondary Sub-Group Discussions
5:45 – 6:00	Report back and discussion
6:00 – 6:10	Confirm Focus Groups dates and process
6:10 – 6:15	Summary, homework and next steps



- Everyone has wisdom
- We need everyone's wisdom for the wisest results
- Everyone will hear and be heard
- There are no wrong answers
- Confidentiality
 - A safe environment for open and respectful dialogue.
 - The only thing that leaves the room are our agreements at the end.

Source: The Institute of Cultural Affairs Canada

Planning – the 3 big questions



Review of context, terms of reference and timeline Review of progress to-date




Date	Meeting		Focus
February 10	PSSWG Meeting #1	•	Intro, overview, process agreements, base case, research, etc.
March 9	PSSWG Meeting #2	•	School Organization and Staffing Considerations Student Programs and Services
October 8	PSSWG Meeting #3	•	Financial and other considerations
November 16	PSSWG Meeting #4	•	Seismic Mitigation Program Considerations
November 17-27	Focus Groups	•	Dates and Scheduling
December 10	PSSWG Meeting #5	•	Confirm findings
January 2021	Presentation of PSSWG Report to FPC		

Preferred School Size Working Group – Meeting Schedule

Progress to-date – Meetings #1 and #2

(February 10 and March 9)

- Confirmed context and terms of reference for PSSWG
- Confirmed PSSWG process/ approach
- Reviewed and discussed information gathered to-date (base case, research, etc.) and identified additional questions re: areas of consideration
- Reviewed and discussed information regarding School Organization and Staffing, and Student Programs and Services in relation to school size
- Identified key information from these areas of consideration to be included in guidelines on preferred school sizes



Update and discussion of new information

- March Capital Plan Response Letter (2020-21)
- •June 2021-22 Capital Plan Request
- September LRFP Update Process



COVID-19 and PSSWG

Meeting remotely
Scope of work of PSSWG
Importance of reliable evidence for decision-making

Enrolment -Current and Forecast

Class Size

Neighbourhood Schools

Seismic Mitigation Program

Preferred School Size

Community
Partnerships –
Childcare,
OOSC, SSC

Environmental Sustainability

Geographical and Cultural Context

Operating Cost

Context Planning Considerations

Financial Considerations - Overview

Educational Funding Model
Operating Budget
Determining Cost per Student – financial inputs
Cost per Student by school type
Cost per Student by school size
Key Findings



Educational Funding Model

The BC educational funding model is almost entirely enrolment based ie. based on student headcount.

Details of funding formula: 2019/20 Operating Grants

Two Categories of Funding

- Basic Allocation = \$7468 per student
- Supplemental Funding the District receives additional funding for students with Ministry Learning Designations, students who qualify for ELL support, and Indigenous students

K – 12 Enrolment Funding 2019

Enrolment Funding Category	Funding Allocation	% of Funding Allocation
Basic	\$371 M	81.2%
Supplemental	\$ 67 M	14.6%
Other	\$ 19 M	4.2%
Total	\$ 457 M	100%

2019 District Revenue

Category	Amount	% of Revenue
K-12 Enrolment Funding	\$457 M	87%
Other Funding Sources	\$66 M	13%
Total Revenue	\$523 M	100%

2019 District Expenditures

Category	Amount	% of Revenue
Salaries and Benefits	\$469 M	91%
Services, Supplies, and Purchases of Capital	\$45 M	9%
Total Expenditures	\$514 M	100%

				#		#				#	Formula	#	#	
NII.	\$Mil All	FCI All	\$Mil All		Principals		VP				Office			
ems -	Systems -	Systems -	Systems -		(Headcoun		(Headcou	un		Office	Admin		Water and	Waste &
	2028	2030	2030	Principals	t)	VP	t)	Teaching	Sup Aides	Admin	Salary (w/	Energy Costs	Sewer	Recycling
All	Backlog \$	FCI All	Backlog \$	Principal	Principals	Vice	VP	Teaching	Supervision	Office	OA Salary	Energy Costs	Water and	Waste &
v	49 💌	50 💌	51 💌	52	53	54	▼ 55	▼ 56 ▼	57	58	59 🔻	60 🔻	61 🔻	62
0.8410	8,420,000	0.8578	*********	1.0000	1.0000	-	-	-	2.0000	1.0000	60,860.00	30,141.87	15,405.57	6,041.0
0.6190	5,360,000	0.6314	6,619,724	1.0000	1.0000	-	-	-	2.0000	1.0000	60,860.00	28,507.66	6,574.88	4,160.3
1.1240	**********	1.1465	*********	1.0000	1.0000	-	-	-	2.0000	1.2000	71,412.00	29,988.18	6,307.42	6,022.0
0.8370	4,620,000	0.8537	5,676,702	1.0000	1.0000	-	-	-	3.0000	1.0000	60,860.00	41,886.97	11,069.48	3,685.4
0.8780	***************************************	0.8956	********	1.0000	1.0000	1.71	43 2.000			4.0000		190,818.44	50,427.65	10,961.2
0.8740	7,520,000	0.3915	9,973,616	1,000	20000			\sim (2.0000	10000	60,860,00	25,046.36	3,313.89	4,160.3
1.0050	6,700,000	1.0251	8,995,992	1,0000	1.0000	- (1 1 1 9		2.0000	1.0000	60,860.00	30,986.54	7,753.48	4,065.3
0.7780	**********	0.79	THE WHA	1,0000	1.0000	1,14	29 2.00	g (S 0000	277,0	183,579.85	15,678.19	24,620.1
0.8140	***************************************	0.8303	*********	-	-	0.60	00 1.00	0.4000	3.0000	1.0000	60,860.00	39,349.96	20,175.81	5,775.0
1.0170	7,040,000	1.0373	9,567,876	1.0000	1.0000	-	-	-	3.0000	1.2000	71,412.00	32,611.36	14,858.88	7,351.8
0.9590	7,110,000	0.5 782	8,730,933	1.0000	1.0000	-		pl	2,0000	1.0000	60,860.00	27,803.77	5,125.88	5,300.1
0.7600	6,740,000	0.7752	9,464,183 4, 57, 52	1.0\00					2.0.00	1.2000	71,412.00	30,107.85	5,956.19	6,269.0
1.0610	3,520,000	1.0322	4,457,152			0.30	00 1.000	0.1000	2,0000	1.0000	60,860.00	14,970.63	3,650.43	2,032.6
0.7690	6,700,000	0.7844	9,371,608	1.0000	1.0000	-	-	-	2.0000	1.0000	60,860.00	40,906.74	12,395.87	4,730.2
0.9850	пининини	1.0047	nnnnnnn	1.0000	1.0000	2.14	29 3.000	0.8571	-	4.0000	266,691.06	180,467.59	38,419.13	35,733.3
0.6190	2,470,000	0.6314	8,027,500	-	-	0.40	00 1.000	0.6000	2.0000	1.0000	60,860.00	21,411.25	2,632.01	2,393.6
1.0540	9,960,000	1.0751	***************************************	1.0000	1.0000	-	-	-	3.0000	1.2000	71,412.00	44,514.19	26,120.25	6,705.9
0.8740	8,100,000	0.8915	unnunnn	1.0000	1.0000	-	-	-	3.0000	1.2000	71,412.00	48,716.43	6,370.61	6,610.9
0.9600	пининини	0.9792	************	1.0000	1.0000	1.14	29 2.000	0.8571	-	4.0000	266,691.06	154,321.48	34,075.06	27,431.6
1.1400	2,210,000	1.1628	2,942,229	-	-	0.35	00 1.000	0.6500	2.0000	1.0000	60,860.00	13,586.31	1,866.36	2,374.6
0.5120	3,930,000	0.5222	***************************************	1.0000	1.0000	0.35	00 1.000	0.6500	3.0000	1.4000	81,544.00	45,562.99	3,393.25	9,365.5
1.0240	3,710,000	1.0445	5,572,510	-	-	0.50	00 1.000	0.5000	2.0000	1.0000	60,860.00	14,972.98	15,298.29	3,799.4
				1.0000	1.0000	0.35	00 1.000	0.6500	3.0000	1.4000	81,544.00	41,150.75	3,346.22	9,137.5
0.5890	3,280,000	0.6008	***********	1.0000	1.0000	0.30	00 1.000	0.7000	5.0000	1.4000	81,544.00	32,316.90	2,398.35	8,130.7
0.9670	6,040,000	0.9863	8,963,538	1.0000	1.0000	-	-	-	3.0000	1.0000	60,860.00	20,906.79	13,902.19	5,414.1
0.8240	***********	0.8405	пининини	1.0000	1.0000	0.35	00 1.000	0.6500	3.5000	1.2000	71,412.00	39,406.27	33,027.25	9,327.5
0.9050	6.160,000	0.9231	7.411.250	1.0000	1.0000			_	2.0000	1.0000	60.860.00	23.046.63	7.090.70	3.761.4

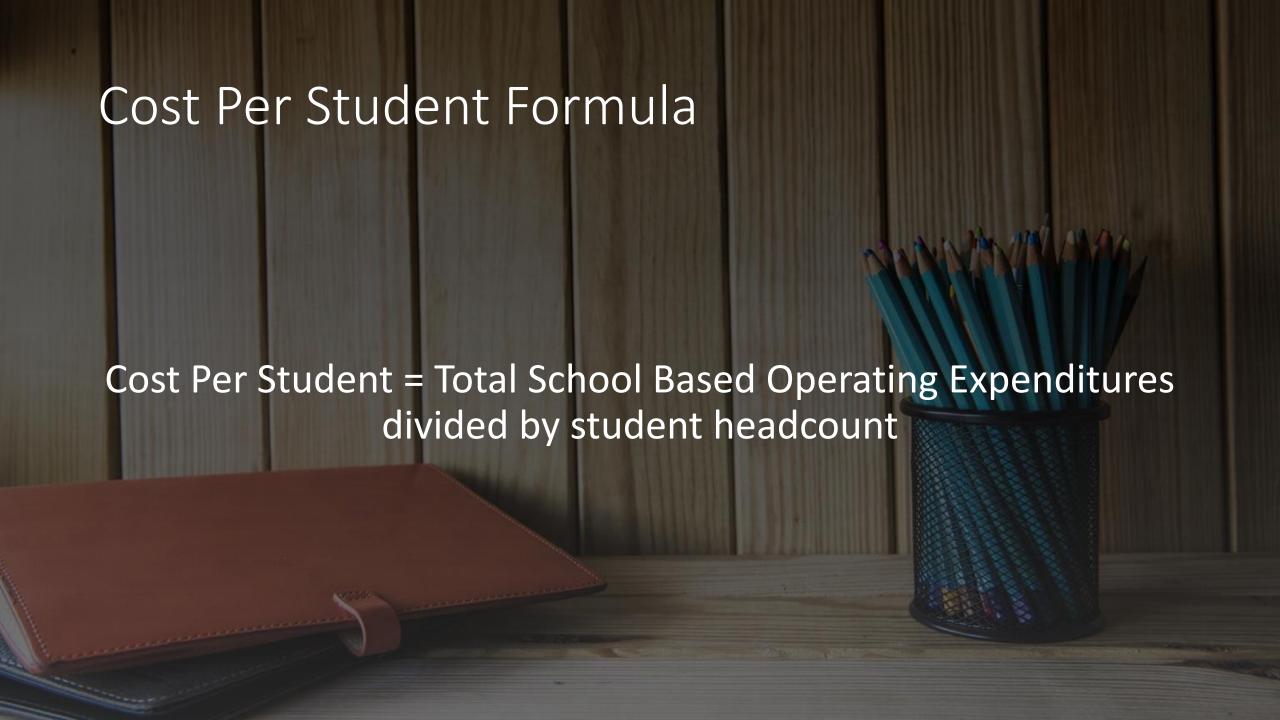
School Based Operating Expenditures

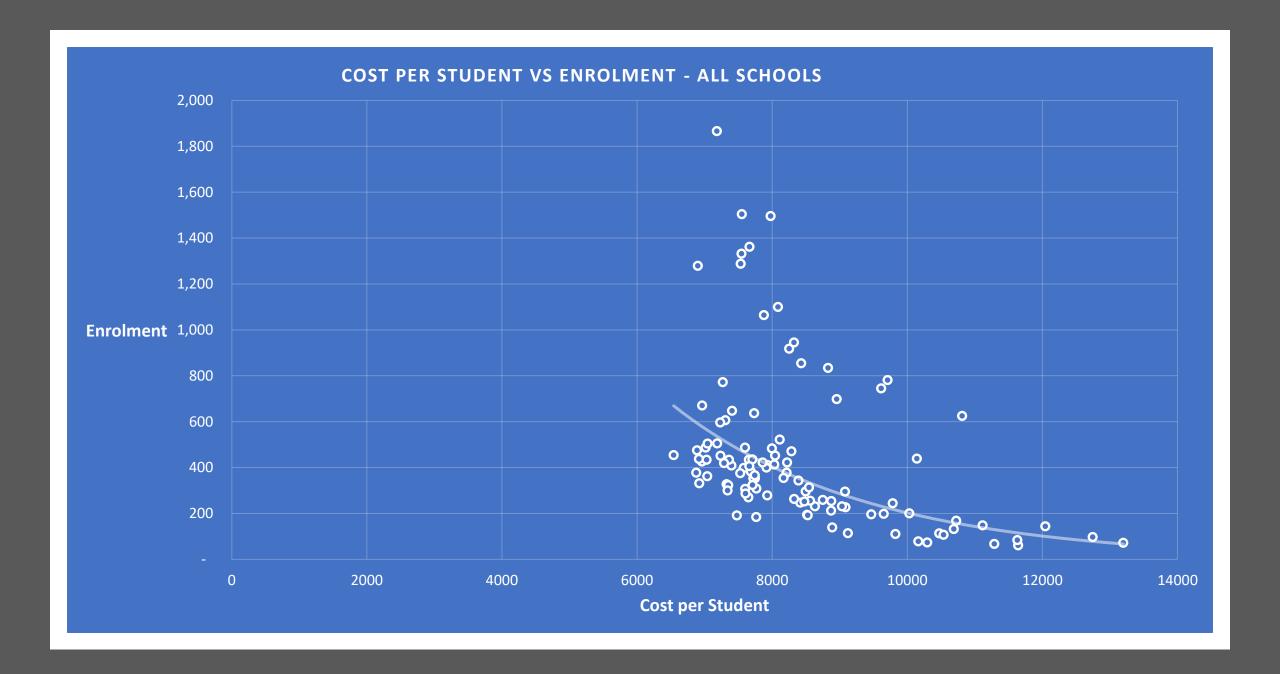
Building

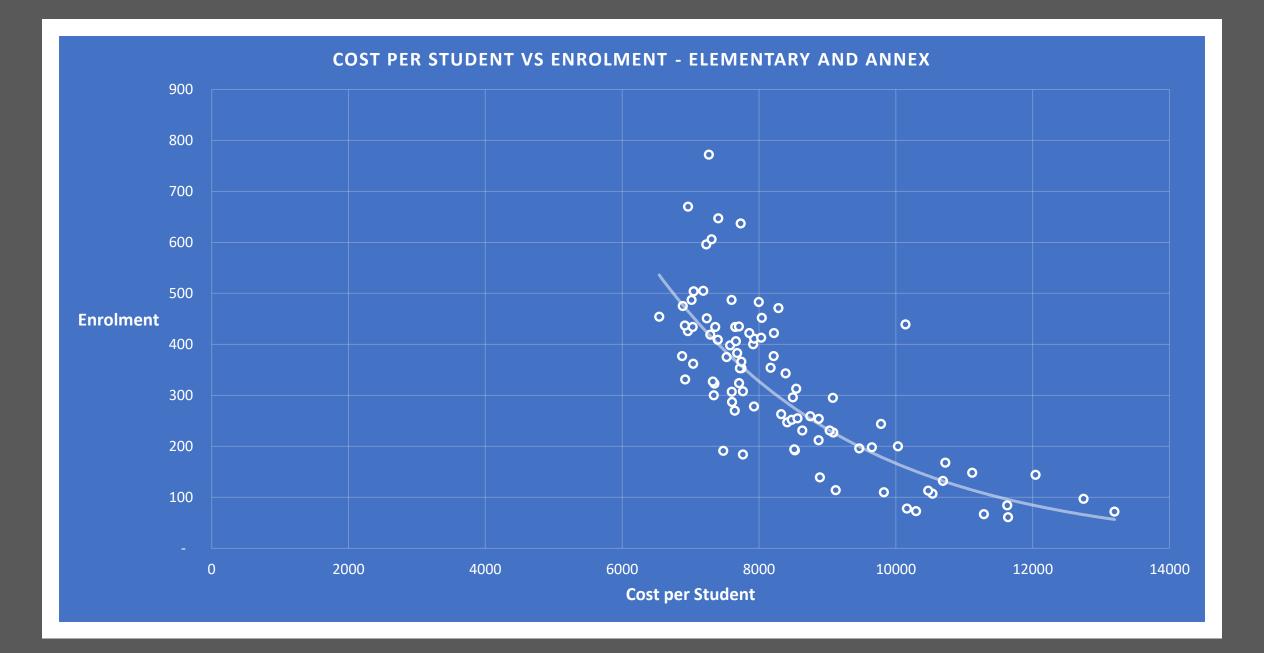
- Operations and utilities
- Maintenance and Construction

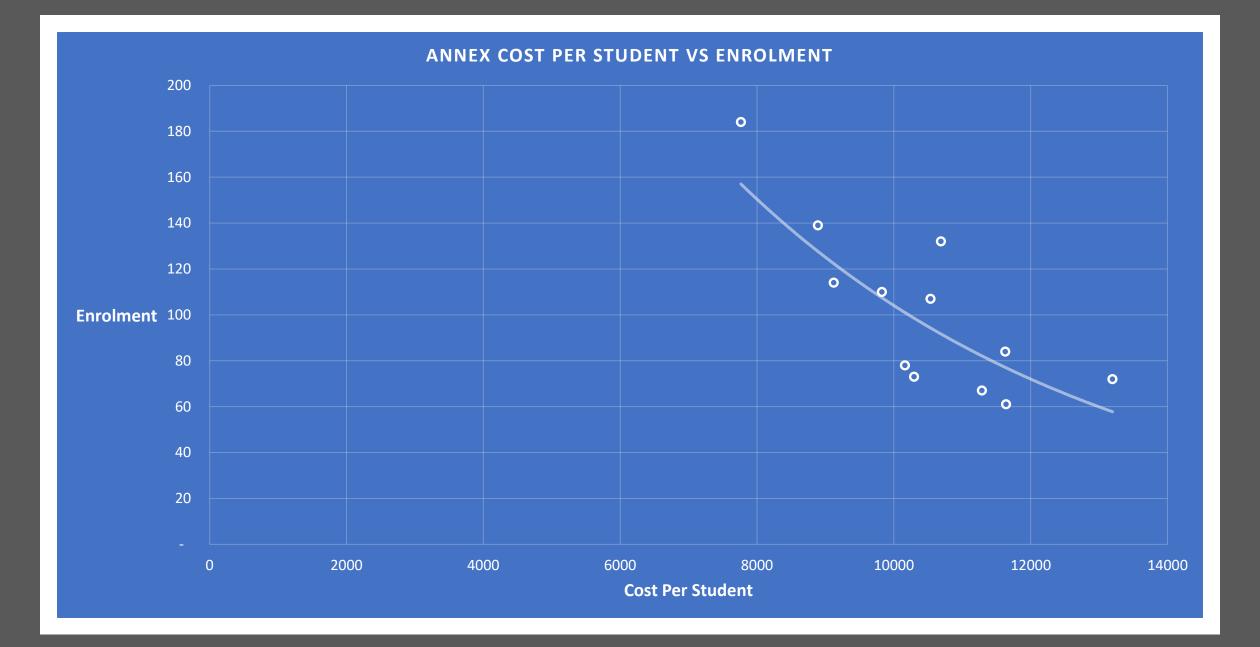
People

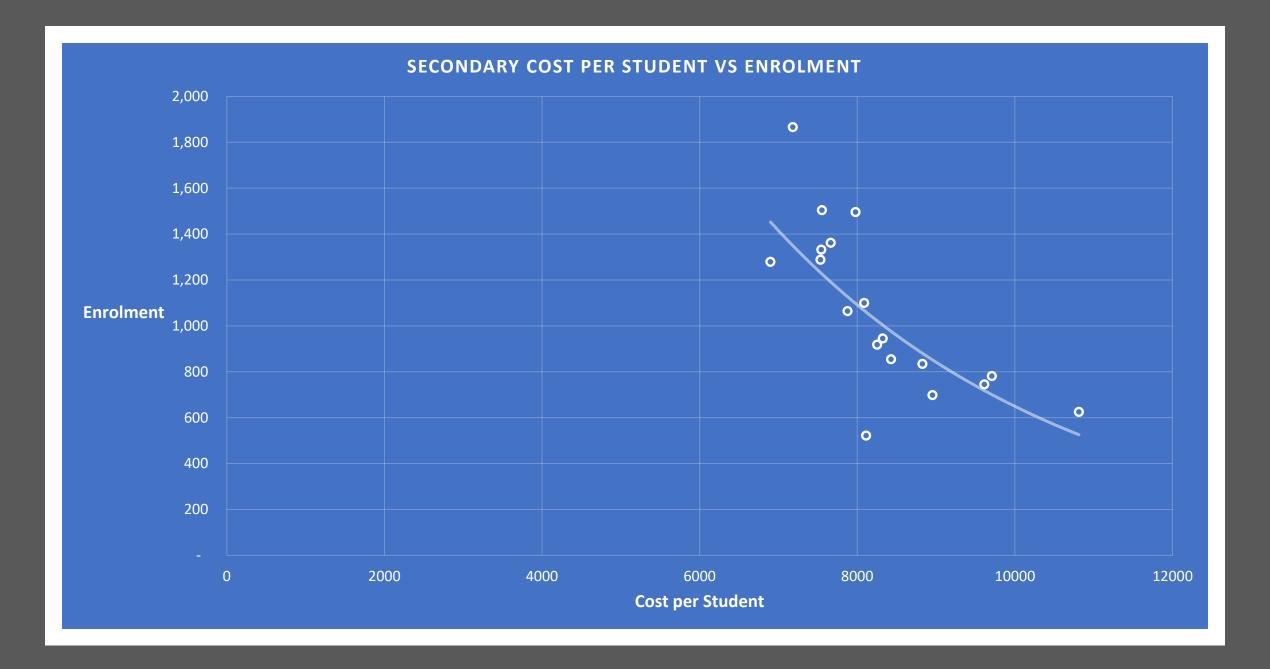
- Administrators
- Office Support Staff
- Teachers
- Classroom Support Staff











Average Cost Per Student

by School Type

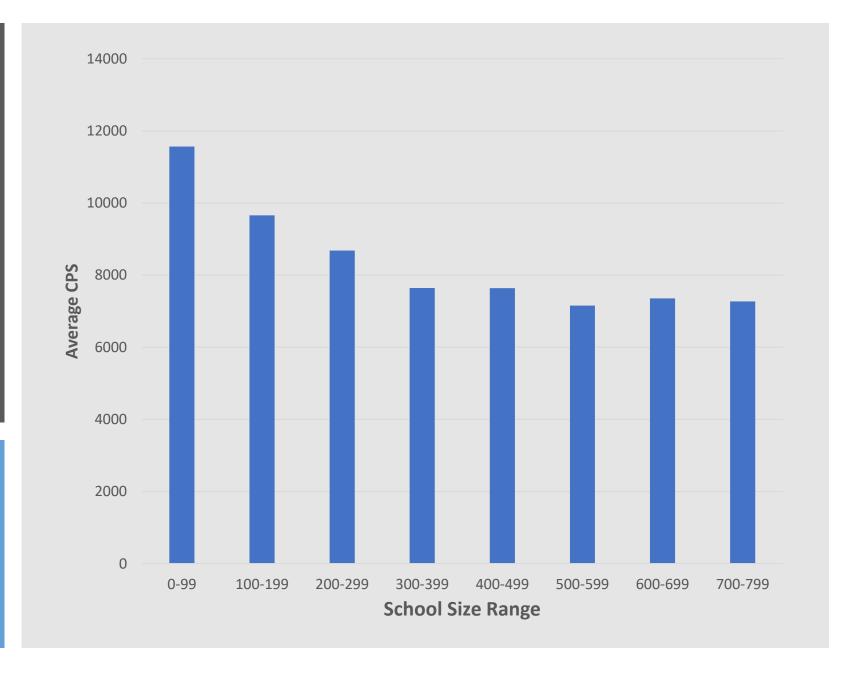
School Type	Number	Average CPS
All Schools	107	\$7,996
Elementary including Annexes	89	\$7,950
Elementary Only	77	\$7,857
Annex Only	12	\$10,042
Secondary Only	18	\$8,066

Cost Per Student Range

by School Type

School Type	Number	Low	High
All Schools	107	\$6541	\$13197
Elementary Including Annexes	89	\$6541	\$13197
Elementary Only	77	\$6541	\$12744
Annex Only	12	\$7765	\$13197
Secondary Only	18	\$6898	\$10812

Cost per Student by School Size Elementary



Elementary Cost per Student

by school size range

Number of Schools	Size Range	Average CPS
7	0-99	\$11565.29
15	100-199	\$9654.81
17	200-299	\$8681.98

Elementary Cost per Student

by school size range

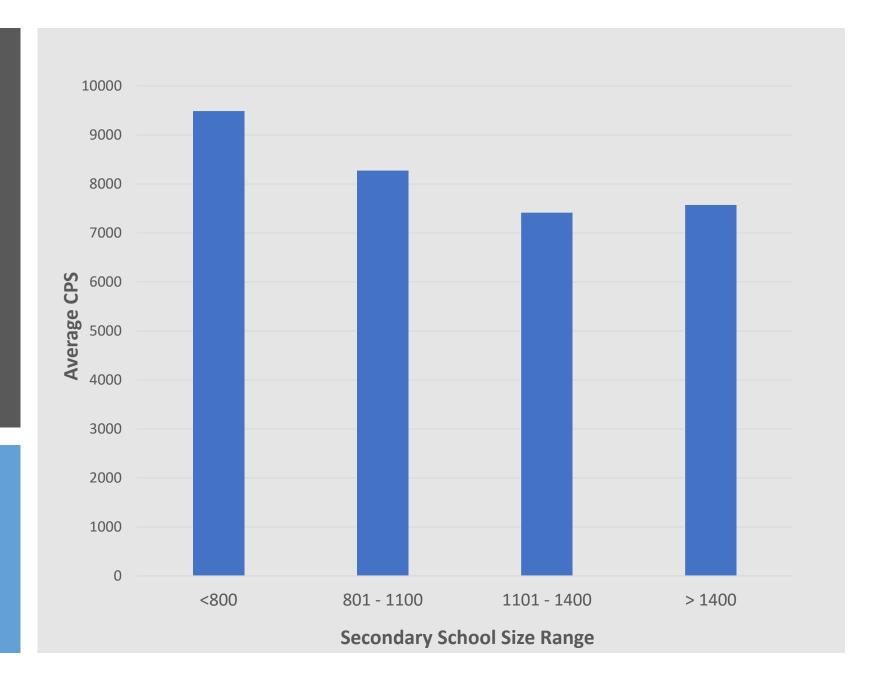
Number of Schools	Size Range	Average CPS
19	300-399	\$7644
23	400-499	\$7638
3	500-599	\$7153
4	600-699	\$7352
1	700-799	\$7268

Elementary CPS - Summary

The average cost is \$1517 more at elementary schools with fewer than 300 students compared with schools with more than 300 students

School Enrolment	Number of Schools	Average CPS
Fewer than 300 students	39	\$9,074
300 or more students	50	\$7,557

Cost per Student by School Size -Secondary



Secondary Cost per Student

by school size range

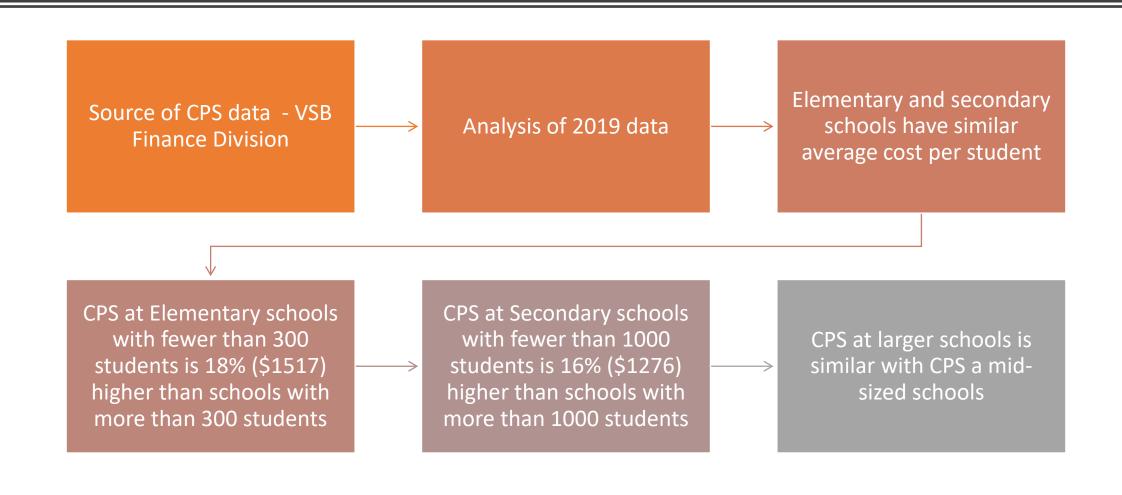
Number of Schools	Size Range	Average CPS
5	<800	\$9488
6	801-1100	\$8273
4	1101-1400	\$7415
3	>1400	\$7570

Secondary CPS -Summary

The average cost is \$1276 more at secondary schools with fewer than 1100 students compared with schools with more than 1100 students

School Enrolment	Number of Schools	Average CPS
Fewer than 1100 students	11	\$8,811
More than 1100 students	7	\$7,536

Cost Per Student Analysis – Key Findings



Discussion – Financial Considerations

Need clarification?

Anything you want to learn more/ need more information about?

Anything that stands out for you? Anything missing?



Elementary and Secondary Sub-Group Discussions



Key Questions

Anything missing?

What does this mean for sizing? Implications?

When a school was TOO small or TOO big, how small/big was it (numbers of students)?

Elementary School Group – Dorli Duffy

Megan Davies, VEPVPA

Nancy Bourque, VEPVPA

Anne Miller, VESTA

Amanda Hillis, DPAC

Michael Rossi, VSB District Principal – Educational Planning

Rose Finch, VSB Director of HR

Anne Lee, VSB Educational Planning and

Student Information

Chris Stanger, VSB Director of Instruction –

Educational Programs

Secondary School Group – Susan Rhodes

Angie Haverman, VASSA

Bernie Soong, VASSA

Nick Despotakis, VASSA

Sara McGarry, VSTA

John Silver, VSTA

Skye Richards, DPAC

Chris Wong, VSB District Principal – Educational Planning

Aaron Davis, VSB Director of Instruction – School Services

Shehzad Somji, VSB Assistant Secretary-Treasurer

Dameun Kim, VSB Educational Planning

John Dawson, VSB Director of Educational Planning and

Student Information

Elementary and Secondary Sub-Groups

Large Group Discussion



Additional financial considerations?

Report out on findings

November 16 Meeting #4

Looking ahead to November 16

- What else do you want to know about the Seismic Mitigation Program?
- Think of questions to be explored in preparation for this session.

Scheduling Virtual Focus Groups via Zoom November 17 – 27, 2020



What?

• 1.5 hour Focus Group via Zoom

Who?

- VSTA, VESTA, VASSA, DPAC, VEPVPA, VDSC, others?
- Please identify 5-10 potential invitees

When?

- Please consult with your membership and offer 2 options for meeting dates and times between November 17 & 27
- Provide date and time preferences by October 23 at the latest

Date	Meeting		Focus
February 10	PSSWG Meeting #1	•	Intro, overview, process agreements, base case, research, etc.
March 9	PSSWG Meeting #2	•	School Organization and Staffing Considerations Student Programs and Services
October 8	PSSWG Meeting #3	•	Financial and other considerations
November 16	PSSWG Meeting #4	•	Seismic Mitigation Program Considerations
November 17-27	Focus Groups	•	Dates and Scheduling
December 10	PSSWG Meeting #5	•	Confirm findings
January 2021	Presentation of PSSWG Report to FPC		

Preferred School Size Working Group – Meeting Schedule

Next Step – Nov 16, 2020 PSSWG Meeting #4

Meeting Objectives

Updates since October 8

Presentation re: *Seismic Mitigation Program* by subject matter experts

Discuss above considerations in elementary and secondary sub-groups

Confirm next steps

Next Steps



Prepare meeting summary of October 8 PSSWG Meeting #3 and post on Preferred School Size Working Group with PowerPoint presentation.

Next PSSWG Meeting – Monday, November 16, 2020, 3:45 – 7:15 PM

Homework

 Working Group members to communicate progress to constituencies and bring additional information to next meeting